Application of GIS Hospital Injury Surveillance System on identification of risk factors for playground injuries

GIS Injury Surveillance as a tool for community engagement

**CB Chow** 

## **Project Team**

- Collaboration:
  - Caritas Medical Centre
  - Playright Children's Play Association
  - Princess Margaret Hospital
  - Kwai Tsing Safe Community and Healthy City Association
  - Sham Shui Po Healthy and Safe Community Association
- LCSD
- Housing Authority

Dr Chow Chun Bong (周鎮邦醫生)<sup>1</sup>
Mr. Leung Ming (梁明先生)<sup>2</sup>
Mr Wan Nam Sing (溫南聲先生)<sup>3</sup>
Ms Lai Shuet Fun, Adela (黎雪芬女士)<sup>1</sup>
Mr Chow Yick Hay (周奕希太平紳士)<sup>4</sup>
Mr Yeung Andrew <sup>5</sup>
Ms Lui Vicky <sup>5</sup>
Mr Wong Kam Kuen (黃鑑權先生)<sup>6</sup>

Prof Chung Joanne (鍾慧儀教授)7

<sup>1</sup>Kwai Tsing Safe Community and Healthy City Association

<sup>2</sup>Princess Margaret Hospital <sup>3</sup>Playright Children's Play Association

<sup>4</sup>Sham Shui Po Safe Community and Healthy City

Association

<sup>5</sup>Caritas Medical Center

<sup>6</sup>Sham Shui Po District Council

<sup>7</sup>The Hong Kong Institute of Education

## Background

- Injury is the <u>leading cause of mortality and disability</u> among children<sup>1,2</sup>
- Sports injury is one of the significant contributor
  - 32% of paediatric life-threatening injuries were related to sports<sup>3</sup>
- Playground is an important context
- Risk factors related to playground injuries have been well studied in Western developed countries but <u>such knowledge in Hong</u> <u>Kong is still lacking</u>

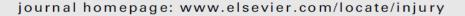
<sup>1.</sup> Krug, E.G., et al., The global burden of injuries. Am J Public Health, 2000. **90**(4): p. 523-6.


<sup>2.</sup> Polinder, S., et al., Burden of injury in childhood and adolescence in 8 European countries. BMC public health, 2010. 10(1): p. 45.

<sup>3.</sup> Meehan III, et al., A substantial proportion of life-threatening injuries are sport-related. Pediatric emergency care, 2013. 29(5): p. 624.



#### Injury





## Development of an electronic emergency department-based geo-information injury surveillance system in Hong Kong

C.B. Chow a,b,\*, M. Leung b,c, Adela Lai b,c, Y.H. Chow b, Joanne Chung b, K.M. Tong d, Albert Lit c

#### ARTICLE INFO

Article history: Accepted 10 August 2011

Keywords: Injury surveillance Injury prevention Safe community Geo-spatial

#### ABSTRACT

Objectives: To describe the experience in the development of an electronic emergency department (ED)-based injury surveillance (IS) system in Hong Kong using data-mining and geo-spatial information technology (IT) for a Safe Community setup.

*Methods:* This paper described the phased development of an emergency department-based IS system based on World Health Organization (WHO) injury surveillance Guideline to support safety promotion and injury prevention in a Safe Community in Hong Kong starting 2002.

Results: The initial ED data-based only collected data on name, sex, age, address, eight general categories of injury types (traffic, domestic, common assault, indecent assault, batter, industrial, self-harm and sports) and disposal from ED. Phase 1 – manual data collection on International Classification of External Causes of Injury pre-event data; Phase 2 – manual form was converted to electronic format using webbased data mining technology with built in data quality monitoring mechanism; Phase 3 – integration of injury surveillance-data with in-patient hospital information; and Phase 4 – geo-spatial information and body mapping were introduced to geo-code exact place of injury in an electronic map and site of injury on body map.

Conclusion: It was feasible to develop a geo-spatial IS system at busy ED to collect valuable information for safety promotion and injury prevention at Safe Community setting. The keys for successful development and implementation involves engagement of all stakeholders at design and implementation of the system with injury prevention as ultimate goal, detail workflow planning at front end, support from the management, building on exiting system and appropriate utilisation of modern technology.

<sup>&</sup>lt;sup>a</sup> Department of Paediatrics and Adolescent Medicine, The University of Hong Kong, Hong Kong

<sup>&</sup>lt;sup>b</sup> Kwai Tsing Safe Community and Healthy City Association, Hong Kong

<sup>&</sup>lt;sup>c</sup> Accident and Emergency Department, Princess Margaret Hospital, Hong Kong

<sup>&</sup>lt;sup>d</sup> Information Technology Department, Princess Margaret Hospital, Hong Kong





Silver Award of the **HKICT 2009** in the Category of Best Public Service

#### Implementation of Surveillance System in an Emergency Department for Injury Prevention and Public Health Surveillance

#### 傷害監察系統在預防傷害及公共衛生的應用

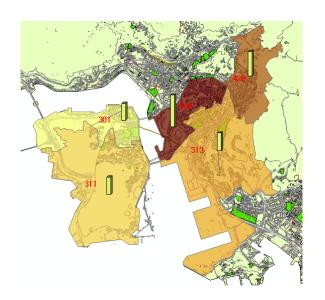
CB Chow, Leung Ming, Adela Lai, YH Chow

Centre for Safety Promotion and Injury Prevention

Kwai Tsing Safe Community and Healthy City

Princess Margaret Hospital

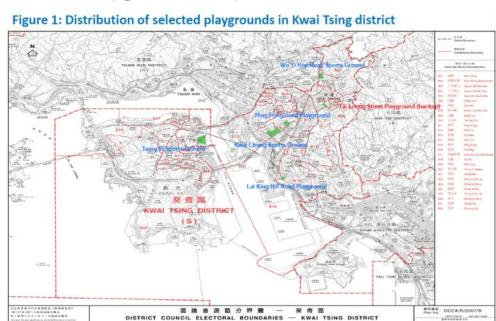
#### Self harm and SES 自殘和社經水平



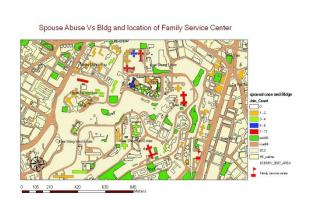
#### Cluster of severe elderly falls 老人跌倒

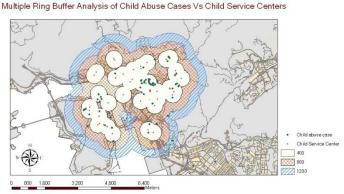


#### Playground & sports 運動



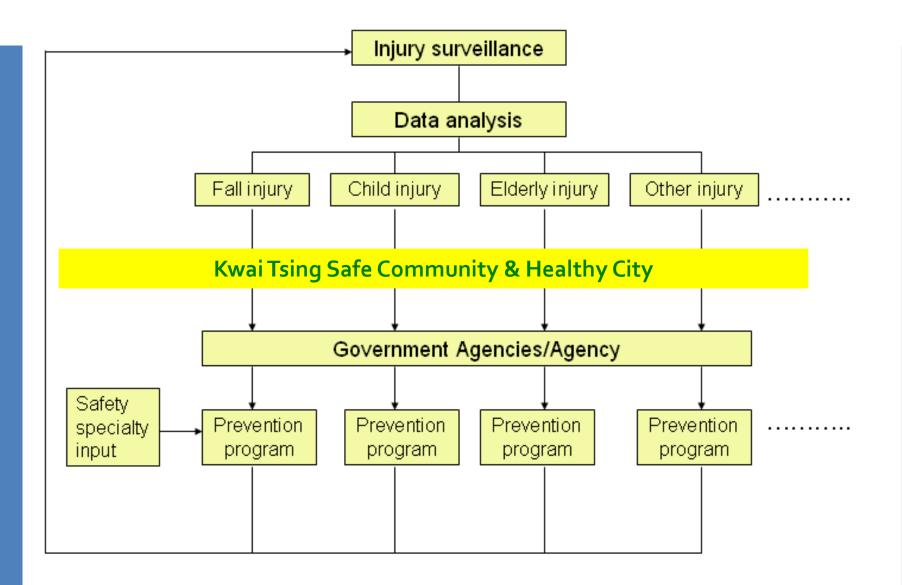
#### Interpersonal violence- abuses 暴力







Inter-sectoral partnership & community engagement



#### COLLABORATION MULTIPLIER EXAMPLE: TRAFFIC SAFETY COALITION

#### Goal: Decrease traffic-related crashes and fatalities Phase I: Information Gathering

(This is a sample; expected levels of detail would be greater)

# Community engagement



#### Collaborative Multiplier Model

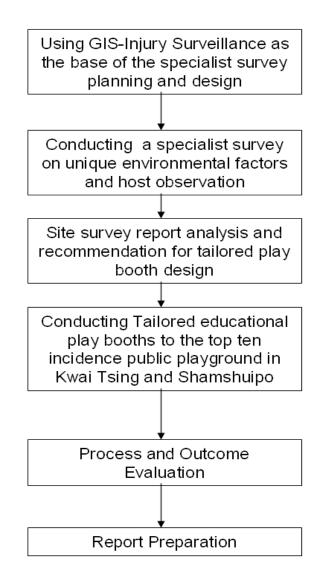
	Expertise	Desired outcomes	Strategies		
District Council	Community engagement Monitor implementation of rules and regulation	Reduce injuries due to bicyclists, sports, pedestrians	Facilitate and monitor environmental and policy changes – bicycle and pedestrian friendly		
Public health	Data collection of injury rates Population & risk based prevention approach	Reduce injuries due to bicyclists, sports, pedestrians	Facilitate environmental and policy changes – bicycle friendly, warming before sports, wearing of protective gears		
Law enforcement	Legal requirements and injury investigations and has the authority to enforce laws	Increase compliance to traffic safety laws — children under 11 should not ride in main road Legislate on helmet use	Enforce traffic laws, implement check points, participate in educational campaigns		
Road engineering	Road and sidewalk design that provide safe cycling	Prevent traffic crashes and reduce severity of injuries	Promote safety regulations for cyclists, implement road design that promote safety		
Sports experts	Safety measures in sport and bicycling	Reduce injuries due to sports and bicycling	Facilitate environment and policy change Participate in education and training		
LCSD	Management of sports facilities, regulate on use of sports facilities, training on sport safety,	Reduce injuries due to sports and bicycling	Enforce regulation on use of sports facilities, use of safety measures etc		

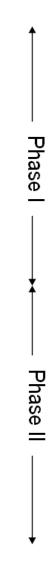
# Aims of this study\*

• Identify the risk factors for playground injuries in Kwai Tsing and Sham Shui Po

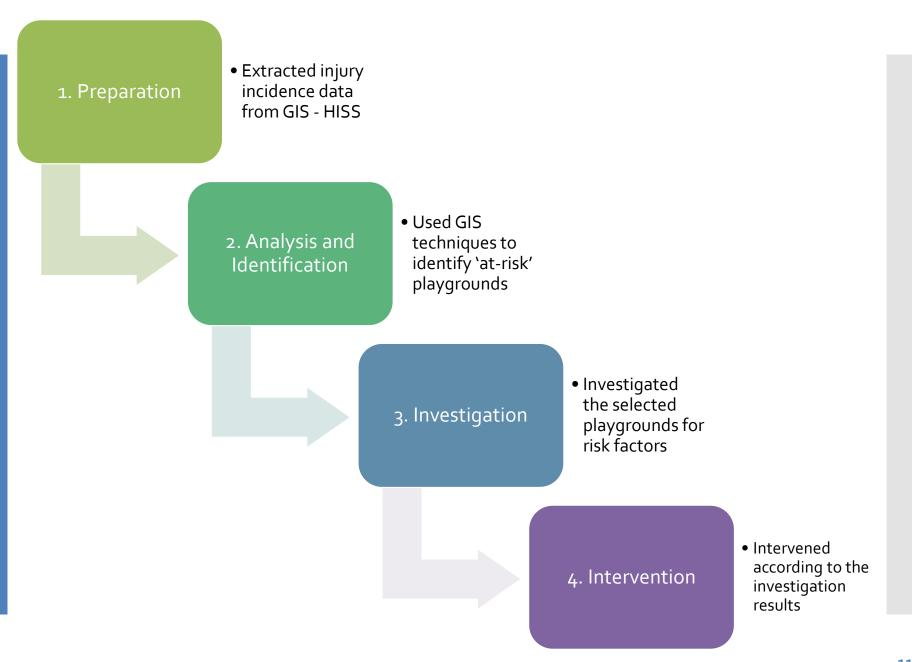
• <u>Illustrate how the GIS hospital injury surveillance system</u> (GIS-HISS) <u>could facilitate injury research</u> and help to reduce playground injury in Hong Kong

#### PROJECT PHASES OUTLINE





## Methods – Flowchart of study



#### Methods –

#### 1. Preparation

## Extracted injury incidence data from GIS -HISS of Princess Margaret Hospital (PMH) and Caritas Medical Centre (CMC)

- •HISS is a injury surveillance system implemented in **hospital AED** 
  - Implemented since 2002
  - Data shown reliable previously<sup>1</sup>
- Injury episodes were included if:
  - The patients attended AED in PMH and CMC from January 2009 to June 2011
  - The patients aged below 13
  - The injury was playground or sports related
- •The data was then geocoded and input into a **Geographical Information System** (GIS) for analysis

#### Methods –

# 2. Analysis and Identification

#### Used GIS techniques to identify 'at-risk' playgrounds

- •Spatial scan statistics were used to find **injury spatial clusters**
- •Constructed **spatial buffer circles for each playground** in the two districts
- •Counted the number of relevant injury episodes for each playground
- •Selected 10 'at-risk' playgrounds that had the highest number of injury episodes in proximity and were near public housing estates
- •Examined the temporal pattern of injury for site survey

# Spatial mapping

- Injury data retrieved from HISS was analysed according to the number of injury among aged o to 14 recorded in each of the Tertiary Planning Unit in Kwai Tsing and Sham Shui Po districts.
- Injury incident locations were coded in coordinates using the Hong Kong 1980 grid projection scheme in HISS. These coordinates with other clinical information were retrieved and input into a geographic information system (GIS) using the same projection scheme.
- Base map and administrative partitioning data used were provided by the Lands Department. Environmental data, including playground size, location and number of equipment, accessibility and estimated distance to surrounding community were obtained from the Leisure and Cultural Services Department with Google Map satellite images as supplement and site survey observations.

#### Methods –

### 3. Investigation

#### Investigated the selected playgrounds for risk factors

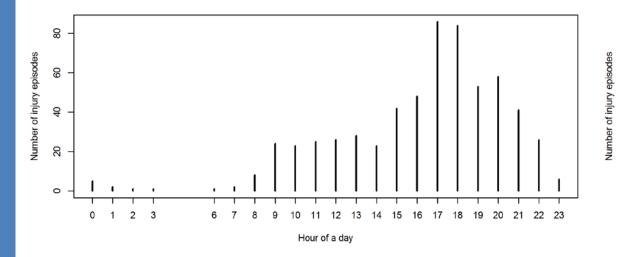
- •Site surveys were conducted in the 10 selected playgrounds by a Certified Playground Safety Inspector (CPSI)
- •During the investigation, the CPSI observed using a standard checklist:
  - Equipment risk factors, and
  - Behavioural risk factors

# Data retrieved from HISS

 Totally 613 relevant AED attendance were identified in Sham Shui Po and Kwai Tsing

	n	%
Age		
3 or below	106	17.3
4 to 6	161	26.3
7 to 9	147	24.0
10 to 12	199	32.5
Gender		
Female	179	29.2
Male	434	70.1
District		
Kwai Tsing	295	48.1
Sham Shui Po	318	51.9
Outcome		
Admitted	105	17.1
AED FU / Refer to OPD	126	20.5
Discharged home	367	59.9
Others	15	2.4
Total	613	100.0

# Temporal pattern



- Attendance <u>clustered at afternoon and early evening</u> in <u>Saturdays</u> and <u>Sundays</u>
- Consider time lag between injury and AED attendance, we decided to conduct the site surveys on Saturdays and Sundays, from 10:30 to 13:00 and 14:00 to 16:30

Tue

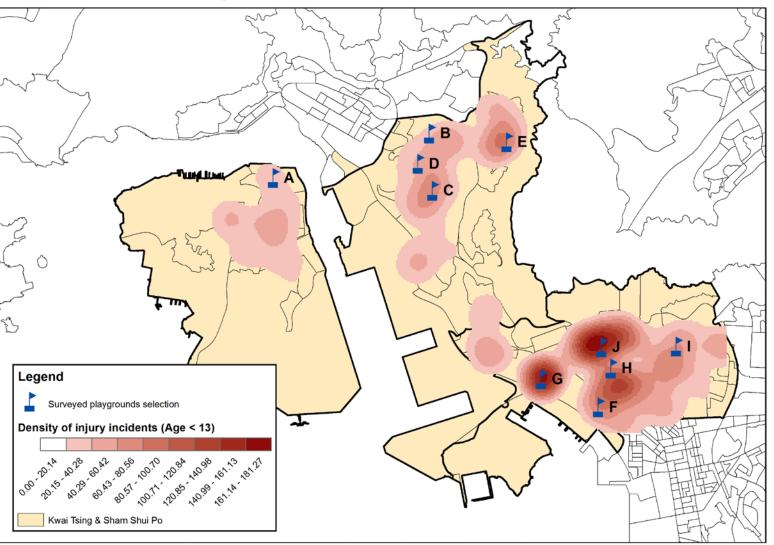
Wed

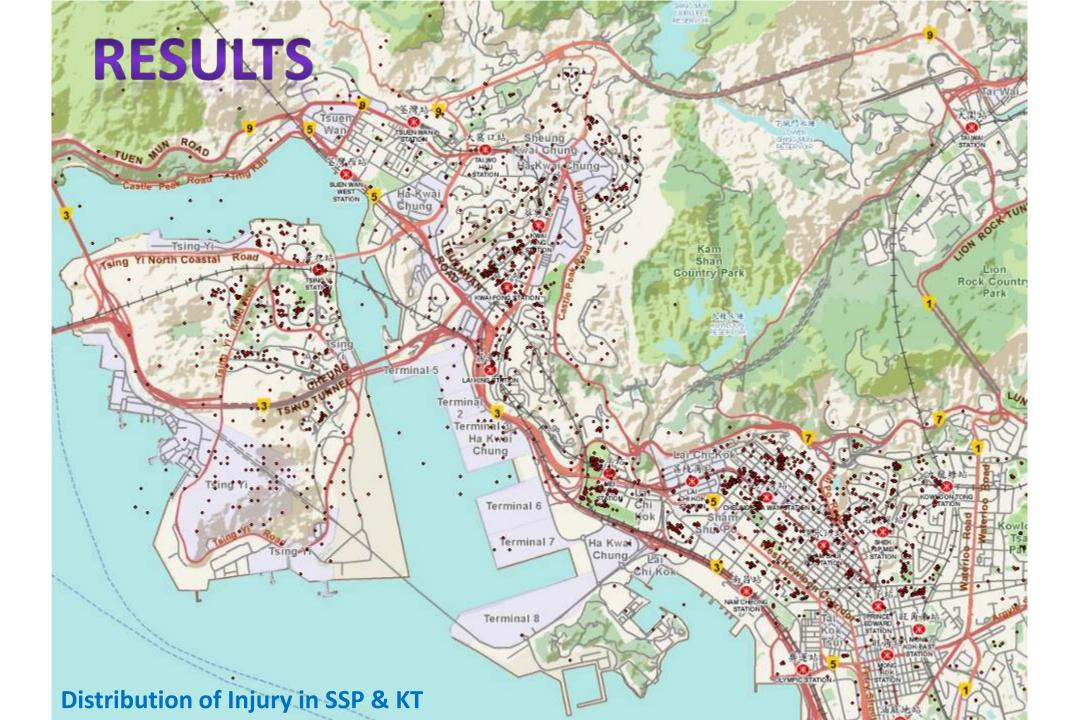
Day of a week

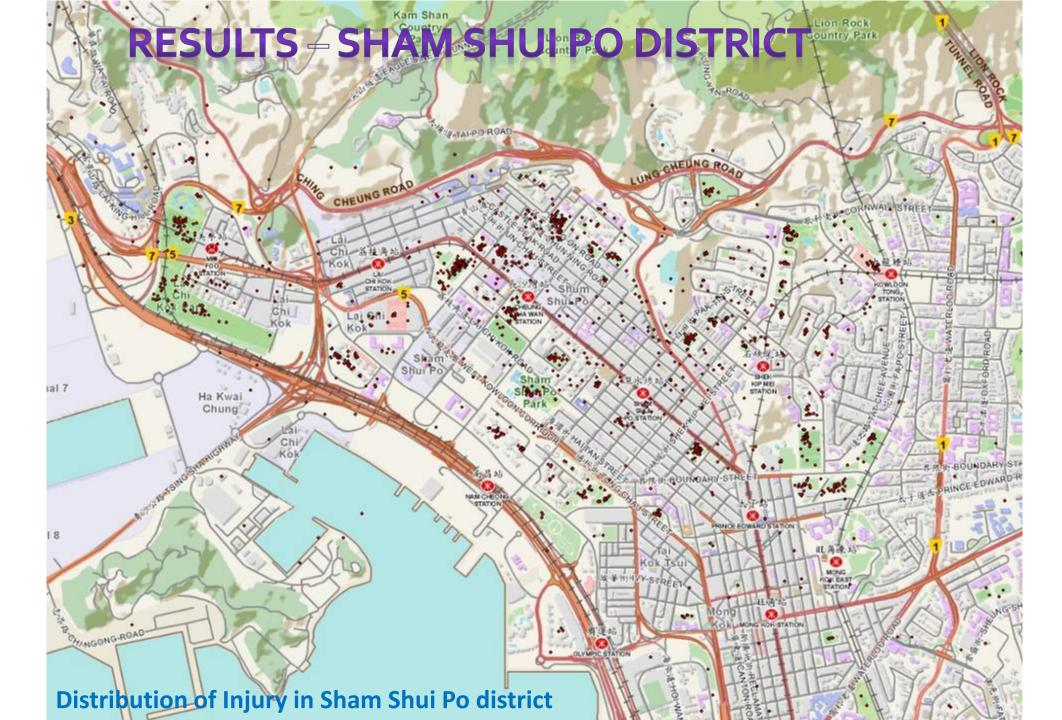
# 'At-risk' Playgrounds selected

Consistent with previous reports, there were <u>significant spatial clustering</u> in relevant injury episodes

Moran's I = 0.12 (p < 0.0001)







# RESULTS — KWAITSING DISTRICT

Table 3: Surrounding environment of the selected playgrounds in the Kwai Tsing district

Playground	Kwai Chung Sports Ground	Hing Fong Road Playground	Tsing Yi Sports Ground	Lai King Hill Road Playground	Wo Yip Hop Road Sports Ground	Tai Loong Street Playground
Housing <sup>1</sup>	<ul> <li>Kwai Shing</li> <li>West Estate</li> <li>New Kwai</li> <li>Fong</li> <li>Gardens</li> <li>Kwai Fong</li> <li>Estate</li> </ul>	<ul> <li>Kwai Fong Estate</li> <li>Hang King Garden</li> <li>Sun Kwai Hing Garden</li> <li>Kwai Hong Court</li> </ul>	- Tierra Verde - Tivoli Garden - Serene Garden	<ul> <li>Lai King Estate</li> <li>Cho Yiu Chuen</li> <li>Yin Lai Court</li> <li>Yuet Lai Court</li> </ul>	<ul> <li>Shek Wai</li> <li>Kok Sun</li> <li>Estate</li> <li>Shek Yam</li> <li>Estate</li> <li>Ning Fung</li> <li>Court</li> </ul>	<ul> <li>Shek Lei</li> <li>Estate</li> <li>The Apex</li> <li>Po Sing</li> <li>Centre</li> <li>Kwai Sing</li> <li>Centre</li> </ul>
No. of schools						
Kindergarten	4	5	8	3	8	6
Primary	-	4	5	3	5	2
Secondary	4	3	1	3	3	3
Large shopping mall	<ul><li>Metroplaza</li><li>Kwai Chun</li><li>Plaza</li></ul>	-	- Maritime Square	-	-	- Shek Lei Shopping Centre and Market
MTR station	Kwai Fong	Kwai Hing	Tsing Yi	Lai King	-	-

<sup>&</sup>lt;sup>1</sup>Included housing types: Private, public and shared ownership housing scheme.

#### **RESULTS – SHAM SHUI PO DISTRICT**

Table 4: Injury incidents in selected playground areas of Sham Shui Po district

Playground	Shek Kip Mei Park (n=223)	Fa Hui Park (n=223)	On Road Playground (n=130)	Sham Shui Po Park (n=79/80)	Lai Chi Kok Park (n=31/54/79)	Cheung Sha Wan Sports Ground (n=225)
Area name (Code <sup>1</sup> )	Yau Yat Tsuen (F19)	Yau Yat Tsuen (F19)	Lei Cheng (F17)	Fu Cheong (F8)/ Lai Kok (F9)	Mei Foo South (F12)/ Mei Foo Central (F13)/ Mei Foo North (F14)	Fortune (F10)
Population <sup>1</sup>	15,631	15,631	13,069	16,655/ 15,501	17,724/ 13,580/ 16,599	19,692
No. of injuries among aged 0-15 (%)	53 (23.77)	53 (23.77)	41 (31.54)	36 (45.57)/ 36 (45.00)	7 (22.58)/ 11 (20.37)/ 14 (17.72)	60 (26.67)
No. of hospital admission	12	12	6	7/6	1/1/3	16
Day(s) of hospitalization	1-6	1-6	1-6	1-11/ 1-5	1/1/1-5	1-3

<sup>&</sup>lt;sup>1</sup>Area code and population are based on the categorization of the Electoral Affairs Commission, Hong Kong: version 2007 used in this table and version 2010 for GIS mapping

#### Site inspection

- •Safety inspection to identify any potential safety hazards that may cause playground accidents
  - Results: all conformed to basic requirement of standards

# Playground equipment risk factors

			Kwai Tsing			Sham Shui Po					
Playground	Cheung Fat	Kwai Chung	Kwai Fong	Kwai Shing East	Shek Lei	Fu Cheong	Hoi Lai	Lai Kok	Pak Tin	Un Chau	Total
Label	(A)	(B)	(C)	(D)	(E)	(F)	(G)	(H)	(I)	(J)	
Equipment checklist											
Head / Neck Entrapment Hazard				$\checkmark$			✓	$\checkmark$		✓	4
Sharp points / edges		✓		✓							2
Impalement Hazard											-
Entanglement Hazard											-
Crush and shear points											-
Suspended Hazard											-
Tripping Hazard	✓	✓	✓	✓	✓	✓	✓	✓	✓	✓	10
Fall Hazard	✓	✓	✓	✓	✓	✓	✓	✓	✓	✓	10
Impact Hazard	✓	✓	✓				✓			✓	5
Finger Entrapment Hazard											-
Foot Entrapment Hazard											-
Body Entrapment Hazard											-

# Playground observations

- Observation of play activity in playground to observe children's activities and risk-taking behaviour on playgrounds; and to assess any playground injuries that associated with children's activities and behaviours
- Ten observations were carried out on Saturdays during the period of March to June 2012.
- For each of the selected playground, CPSI conducted observation at two time intervals, morning session: 10:30 to 13:00 and afternoon session: 14:00 to 16:30,

## Playground behavioural risk factors

			Kwai Tsing				S	ham Shui I	Po		
Playground	Cheung Fat	Kwai Chung	Kwai Fong	Kwai Shing East	Shek Lei	Fu Cheong	Hoi Lai	Lai Kok	Pak Tin	Un Chau	Total
Label	(A)	(B)	(C)	(D)	(E)	(F)	(G)	(H)	(1)	(J)	
Play pattern checklist											
Play on the play equipment with improper				,	,				,	,	
clothing	✓	✓	✓	✓	✓	✓	✓	✓	•	•	10
Carry out age inappropriate activities		✓	✓	✓	✓	✓	✓	✓	✓	✓	9
Improper use of equipment		✓	✓	✓	✓	✓	✓	✓	✓	✓	9
Biking / skateboarding on playground		✓	✓	✓	✓	✓	✓	✓	✓	✓	9
Play on the play equipment with improper				<b>√</b>	✓	<b>√</b>	✓	✓	✓	,	
footwear		✓	✓	<b>V</b>	<b>V</b>	•	•	•	•	✓	9
Play on areas with abrupt level change		✓	✓	✓	✓		✓	✓	✓	✓	8
Undertaking unnecessary risk		✓	✓	✓	✓		✓	✓	✓	✓	8
Play on equipment lacking maintenance		✓		✓	✓		✓		✓	✓	6
Play on slippery surface		✓		✓		✓	✓	✓			5
Play on equipment under repair	✓						✓	✓		✓	4
Dress code / Belongings checklist											
Clothes with drawing hoods	✓	✓	✓	✓	✓	✓	✓	✓	✓	✓	10
Jewellery / neck drawstrings	✓	✓	✓	✓	✓	✓	✓	✓	✓	✓	10
School bags / backpacks	✓	✓	✓	✓	✓	✓	✓		✓	✓	9
Plastic bags / handy bags	✓	✓	✓	✓	✓		✓	✓	✓	✓	9
Slippers		✓	✓	✓	✓	✓	✓	✓	✓	✓	9
High-heeled shoes		✓	✓	✓	✓		✓	✓		✓	7
Caps / hats					✓		✓	✓			3
Bare foot							✓				1

Summary of play pattern and dress code checklists in playground site survey

			Kwai Tsing				Sha	am Shui F	°o		
Playground	Cheung Fat	Kwai Chung	Kwai Fong	Kwai Shing East	Shek Lei	Fu Cheong	Hoi Lai	Lai Kok	Pak Tin	Un Chau	Total
Playground label	(A)	(B)	(C)	(D)	(E)	(F)	(G)	(H)	(I)	(J)	
Play pattern checklist											
Play balls or toys on play equipment	✓	✓	✓	✓	✓	✓	✓	✓	✓	✓	10
Play on the play equipment with improper clothing	✓	✓	<b>✓</b>	✓	✓	<b>√</b>	✓	✓	✓	✓	10
Eating on play equipment	✓	✓	✓	✓	✓	✓	✓	✓	✓	✓	10
Play on equipment occupied by adults	✓	✓	✓	✓	✓	✓	✓	✓	✓	✓	10
Play alone without adult supervision	✓	✓	✓	✓	✓		✓	✓	✓	✓	9
Carry out age inappropriate activities		✓	✓	✓	✓	✓	✓	✓	✓	✓	9
Improper use of equipment		✓	✓	✓	✓	✓	✓	✓	✓	✓	9
Biking / skateboarding on playground		✓	✓	✓	✓	✓	✓	✓	✓	✓	9
Play on the play equipment with improper footwear		✓	✓	✓	<b>√</b>	✓	✓	✓	✓	✓	9
Play on areas with abrupt level change		✓	✓	✓	✓		✓	✓	✓	✓	8
Undertaking unnecessary risk		✓	✓	✓	✓		✓	✓	✓	✓	8
Play without proper supervision		✓	✓	✓	✓		✓			✓	7
Play on unclean equipment		✓	✓	✓	✓	✓	✓	✓			7
Play on equipment lacking maintenance		✓		✓	✓		✓		✓	✓	6
Play on slippery surface		✓		✓		✓	✓	✓			5
Play on equipment under repair	✓						✓	✓		✓	4
Dress code / Belongings checklist											
Clothes with drawing hoods	✓	✓	✓	✓	✓	✓	✓	✓	✓	✓	10
Jewellery / neck drawstrings	✓	✓	✓	✓	✓	✓	✓	✓	✓	✓	10
School bags / backpacks	<b>√</b>	✓	✓	✓	✓	✓	✓		✓	✓	9
Plastic bags / handy bags	✓	✓	✓	✓	✓		✓	✓	✓	✓	9
Slippers		✓	✓	✓	✓	✓	✓	✓	✓	✓	9
High heeled shoes		✓	✓	✓	✓		✓	✓		✓	7
Caps / hats					✓		✓	✓			3
Bare foot							✓				1

Summary of supervision checklist in playground site survey

		K	wai Tsing	1		Sham Shui Po						
Playground	Cheung Fat	Kwai Chung	Kwai Fong	Kwai Shing East	Shek Lei	Fu Cheong	Hoi Lai	Lai Kok	Pak Tin	Un Chau		Total
Playground label	(A)	(B)	(C)	(D)	(E)	(F)	(G)	(H)	(I)	(J)		
Duration of unsupervised play												
Child not supervised for > 30 min	✓	✓	✓	✓	✓	✓	✓	✓	✓	✓		10
Child not supervised for > 1 hour		✓	✓	✓	✓		✓	✓	✓	✓		8
Adult carers related (including parents and grandparen	its)											
Carers overlooked children's risk taking behaviours	✓	✓	✓	✓	✓	✓	✓	✓	✓	✓		10
Carers did not providing adequate guidance	✓	✓	✓	✓	✓	✓	✓	✓	✓	✓		10
Carers occupied seating and circulation spaces of play equipment	✓	✓	✓	✓	✓	✓	✓	✓	✓	✓		10
Carers encouraged children to eat on play equipment		<b>✓</b>	✓	<b>√</b>	✓	✓	✓	✓	✓	✓		9
Carers did not close monitor pre school child		✓	✓	✓	✓	✓	✓	✓		✓		8
Carers helped children to bring toys / fitness items		✓	✓	<b>√</b>	✓	✓	✓	✓				7
Carers allowed child using elderly fitness facilities		<b>√</b>		✓	✓			✓	✓	✓		6
Carers allowed inappropriate activities			✓			✓	✓	✓		✓		5
Carers occupied play equipment for sport games			✓		✓		✓		✓	✓		5
Carers went directly elsewhere without monitoring children			✓		✓		✓			✓		4
Carers exercised using play equipment			✓									1
Elder siblings / peers related												
Child learnt risk taking behaviours from peers	✓	✓	✓	✓	✓	✓	✓	✓	✓	✓		10
Elder siblings forced child to take unnecessary risk		✓	✓	✓	✓	✓	✓	✓	✓	✓		9
Elder siblings did not properly supervise child		✓	✓	✓	✓	✓	✓	✓	✓	✓		9
Elder siblings forced child to misuse equipment			✓	✓		✓	✓	✓				5
Child learnt rick taking behaviours from older												

#### Trapping hazard



Age inappropriate activities



#### Necklace



- Taking unnecessary risk
- Entrapment hazard



Taking unnecessary risk



- Taking unnecessary risk
- Improper use of equipment



- Taking unnecessary risk
- Fall hazard













#### Risks activities

- The top four play risks which observed in all surveyed playgrounds were:
  - Play balls or toys on play equipment
  - •Play equipment with improper clothing
  - Eating on play equipment
  - •Play on equipment occupied by adults

### 10 risk behaviours

- Improper dressing
  - Slippers
  - Wearing of strings or necklace
  - School bags
- Improper way of playing
  - Climbing
  - Running
  - Jumping

- Improper supervision
- Access to nearby car parks
- Improper equipments for elderly
- Improper age 2 to 12 years

### Design of Intervention based on play pattern problems



Response to Finding: Improper Clothing

Description:
This activity is a searching game which carries the message that some accessories items such as necidaces, caps and backpacks are not suitable for children to bring with them in the playground because of potential strangulation hazards.



Response to Finding:



Description:
This activity is a slippers-kicking game which carries the message that wearing slippers and high-heeled shoes are easy to cause fall or impact on the play equipment or strike another.



Response to Finding: Playing Balls or Toys on the Play Equipment

Description:
This activity is a soft-ball bowling game which carries the message that playing football or basketball on the playground may cause impact hazards.

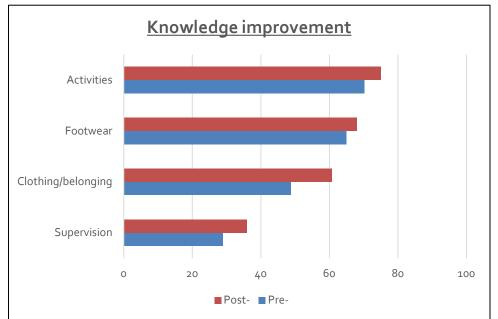


Response to Finding: Lack of Supervision



Description:
This activity is puzzle games which carries the message that adult supervision is needed for children under age 12 playing on the playground. The extra large size puzzle is available also.

- Observing the play pattern problems, <u>10 educational play booths</u> were conducted to educate the concept of 'play safe'
  - Used pre-post quasi-experimental design to evaluate knowledge gain









#### Interventions –

with support from District Council, local community, LCSD, NGO - playright

2.1 Summary of the Core Activities



#### Response to Finding:

Improper Clothing

#### Description:

This activity is a searching game which carries the message that some accessories items such as necklaces, caps and backpacks are not suitable for children to bring with them in the playground because of potential strangulation hazards.



#### Response to Finding:

Improper Footwear

#### Description:

This activity is a slippers-kicking game which carries the message that wearing slippers and high-heeled shoes are easy to cause fall or impact on the play equipment or strike another.



#### Response to Finding:

Playing Balls or Toys on the Play Equipment

#### Description

This activity is a soft-ball bowling game which carries the message that playing football or basketball on the playground may cause impact hazards.



#### Response to Finding:

Lack of Supervision

#### Description:

This activity is puzzle games which carries the message that adult supervision is needed for children under age 12 playing on the playground. The extra large size puzzle is available also.

- Education materials to KG
- Education games & booths
- Pre- and Post questionnaire Attitude & knowledge change



## Pre-Intervention Assessment

 Children & Parents are required to fill in a short questionnaire to show their knowledge on playground's behaviors

#### For Children:

(Canadian Paediatric Society, 2002)

- Choose suitable activities
- Wear proper clothing & footwear
- Long hair should be tied up
- Don't go in front of swings
- Don't climb over any guardrails
- Always slide sitting down facing forward
- Don't sit at the bottom of the slides
- Climb stairs or steps slowly
- Hold onto the handrails

# For Parents ( given a case ):

( B A Morrongiello, A W Howard, L Rothman, M Sandomierski, 2009 )

- The suitable age of their children behave in that way
- Whether their children perform the same behavior & whether they were worried about
- Whether children will be injured by performing such behavior
- How serious of the injuries you think

## Post-Intervention evaluation

- Children / Parents will be asked to fill in the same questionnaire as before after they have fun in the Play Booth
  - To find out whether they understand more about the safety behaviors in playground

## Summary of play booth intervention

Discoursed		Date of play	Numb	er of question	ınaires
Playground		booth event	Pre-	Post-	Matched
Cheung Hong (A		24 November 2012	93	87	83
	Kwai Chung (B)	18 August 2012	94	77	76
ing	Kwai Fong (C)	1 September 2012	37	30	30
wai Tsi Kv	Kwai Shing East (D)	29 September 2012	59	44	44
	Shek Lei (E)	15 September 2012	119	114	113
0	Fu Cheong (F)	6 October 2012	100	69	69
Sham Shui Po	Hoi Lai (G)	25 August 2012	83	71	71
n Sh	Lai On (H)	27 October 2012	131	121	121
Shar	Pak Tin (I)	13 October 2012	112	98	97
Un Chau (J)		11 August 2012	150	140	136
Total num	nber of questionnaire	es collected	978	851	840

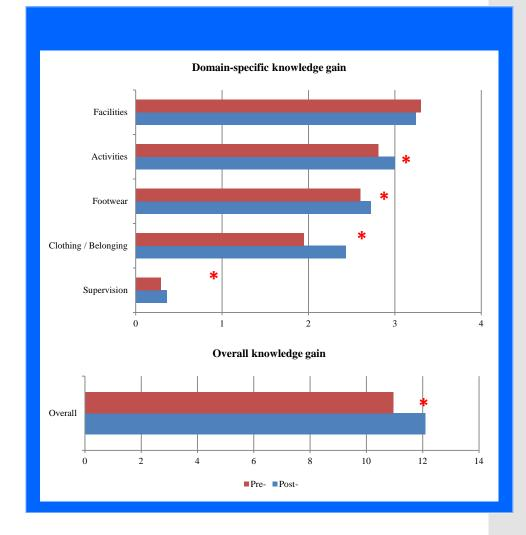
Determinants	Coefficient Estimate	95% CI	p value	
Age of child				
≤ 3	1.61	0.12 to 3.10	0.04	*
4 5	1.69	0.23 to 3.14	0.02	*
6 <sub>7</sub>	1.61	o.16 to 3.06	0.03	*
8 9	1.37	-0.11 to 2.86	0.07	
10 12	1.69	0.10 to 3.27	0.04	*
≥ 12	Ref	-	-	
Sex of child				
Female	0.05	-o.4o to o.5o	0.83	
Male	-	-		
Age of parent				
≤ 25	1.26	-0.45 to 2.98	0.15	
25 34	0.02	-0.78 to 0.82	0.96	
35 44	-0.23	-1.00 to 0.54	0.56	
45 54	-0.75	-1.85 to 0.35	0.18	
55 64	-0.46	-1.49 to 0.57	0.38	
> 64	Ref	-	-	
Sex of parent				
Female	0.26	-0.41 to 0.93	0.45	
Male	Ref	-	-	
Education attainment of parent				
Primary	-0.79	-1.58 to -0.01	0.05	*
Secondary Lower	-1.36	-2.08 to -0.64	0.00	**
Secondary Upper	-0.64	-1.37 to 0.08	0.08	
Tertiary	Ref	-	-	
Parental perception of playground safety				
Very safe	-0.05	-1.70 to 1.61	0.95	
Samawhat cafa	0.25	138 to 188	0.77	

#### Knowledge gain of play booth intervention

Questionnaire	Pre-test mean score	Post-test mean score	Mean score difference	p-value
Domain				
Supervision	0.29	0.36	0.07	<0.01
Clothing/belonging	1.95	2.43	0.49	<0.01
Footwear	2.60	2.72	0.12	<0.01
Activities	2.81	3.00	0.17	<0.01
Facilities	3.30	3.24	-0.08	0.01
Total	10.95	12.10	1.18	<0.01

# Results of education booth

- The use of educational play booth has successfully increased parents' knowledge level as well as attitude towards playground safety within a very short period of time.
- How long and any reduction in injury – not evaluated



#### Conclusion

- This study has illustrated a systematic method in developing intervention for playground injuries:
  - Use of HISS data analysed spatially to locate injury hotspots
  - Provide the prerequisite for playground selection that to conduct site survey
  - Make use of site survey findings to develop educational play booth.
- In view of the heavy burden of playground injury among children, it is advisable to apply the current project's practice in 18 districts of Hong Kong to reduce the risk of injury in playgrounds.

# Implication and Conclusion

- Play equipment was generally safe
  - Attention should be particularly paid to mats that may cause tripping
- Behavioural risk factors in playgrounds appeared to be quite common
  - Improper clothing
  - Taking unnecessary risk
  - Improper supervision
- **Educating** parents and children the concept of 'play safe' may be useful
- The <u>HISS served as an important tool</u> for conducting tailored epidemiological research and intervention in injury