

Health and Medical Research Fund (HMRF) Journal Club Presentations, 28 January 2022

Amyloid in Poststroke Dementia

Project No.: 07080411

Review Insights into Dementia Prevention



Professor Vincent Mok

Awardee of Excellent Research Award 2017 and 10th HMRF Anniversary Award 2022 Endowed Mok Hing Yiu Professor of Medicine Assistant Dean (Student Affairs) Chief of Neurology (Academic Affairs) Faculty of Medicine

Chairman of International Society of Vascular Behavioural and Cognitive Disorders (Vas-Cog) Conference 2018

Executive Committee Member of Vas-Cog (2011-present)

Director Therese PF Chow Research Centre for Prevention of Dementia(2016-Present)

Advisory Council Member of the Alzheimer's Association International Society to Advance Alzheimer's Research and Treatment (ISTAART) (2018-2020)

Past President of Chinese Dementia Research Association (2015-2016)

Advisory Council Member of Charles K. Kao Foundation for Alzheimer's Disease (2021-present)

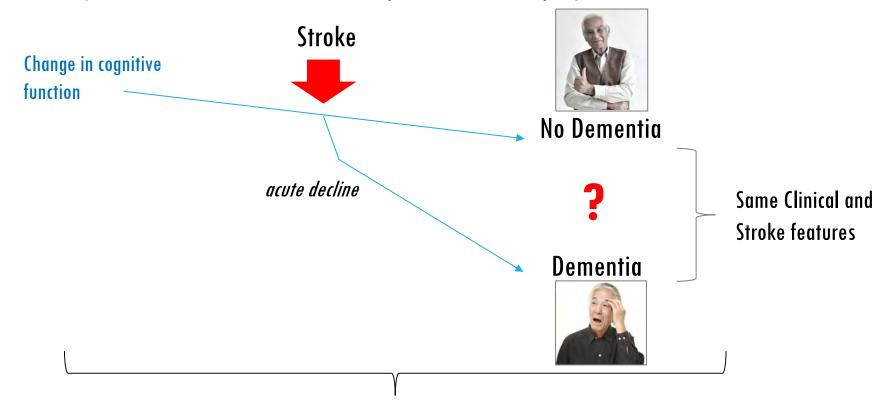












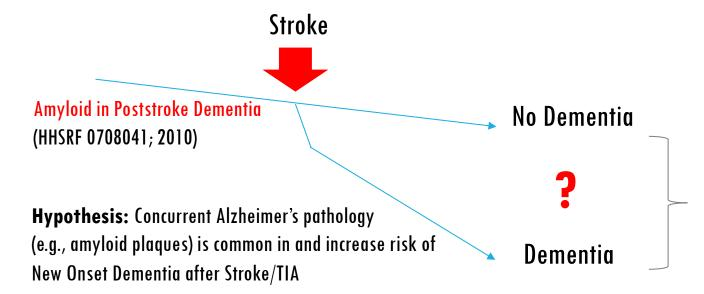
Vascular Dementia

2nd Commonest Cause

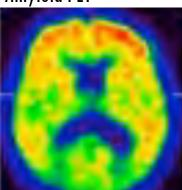


Same Clinical and

Stroke features



Amyloid PET



First *in-vivo* study using Amyloid PET in Stroke

n=72: 2/3 new onset dementia vs 1/3 without dementia

2nd Commonest Cause of Dementia



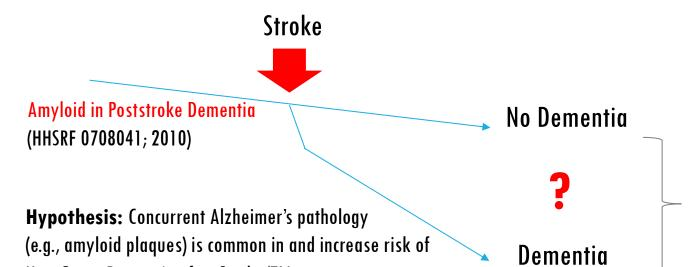
Dr Chi Lai HO



Dr Eric LEUNG

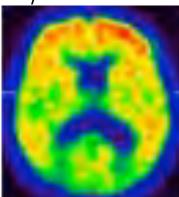
Department of Nuclear Medicine, Hong Kong Sanatorium and Hospital





Same Clinical and Stroke features

Amyloid PET



First *in-vivo* study using Amyloid PET in Stroke

New Onset Dementia after Stroke/TIA

n=72: 2/3 new onset dementia vs 1/3 without dementia Amyloid (A): 30% 8% p=0.032

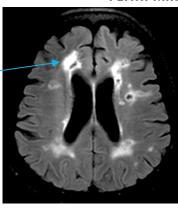
2nd Commonest Cause of Dementia

FLAIR MRI

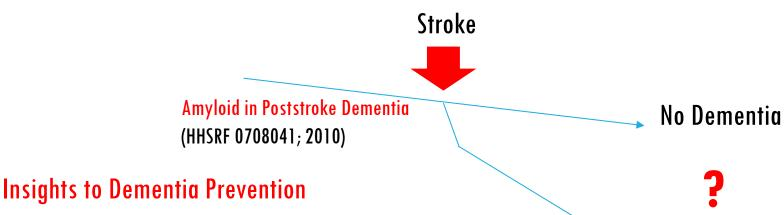


- Concurrent cerebral small vessel disease (SVD) also increases risk of dementia and subsequent cognitive decline independent of amyloid
- Dementia occurs even after TIA/small infarct in subjects harboring Amyloid and/or SVD

(Size and site of stroke lesion were not risk factors)







- Vascular insult (e.g., stroke, TIA) hastens dementia onset in subjects harboring Alzheimer's pathology
- Cerebral SVD also increases risk of cognitive decline independent of Alzheimer's pathology



- Control of Vascular Risk Factors/Diseases can prevent/delay Dementia in Alzheimer's disease (AD)
- Detection and Intervention at the Pre-dementia Stage of AD and SVD provides the greatest opportunity of preventing Dementia

Same Clinical and Stroke features

2nd Commonest Cause of Dementia

Dementia



Amyloid in Poststroke Dementia (HHSRF 0708041; 2010)

Insights to Dementia Prevention

- Vascular insult (e.g., stroke, TIA) hastens dementia onset in subjects harboring Alzheimer's pathology
- Cerebral SVD also increases risk of cognitive decline independent of Alzheimer's pathology



- Control of Vascular Risk Factors/Diseases can prevent/delay Dementia in Alzheimer's disease (AD)
- Detection and Intervention at the Pre-dementia Stage of AD and SVD provides the greatest opportunity of preventing Dementia

Related Publications

- . Alzheimer's & Dementia 2015 Jan (IF 21.56)
- 2. Alzheimer's & Dementia 2016 Nov (IF 21.56)
- 3. International Journal of Stroke 2021 July (IF 5.179)
- 4. Stroke 2015 Nov (IF 6.967)
- 5. JAMA 2015 May (IF 56.272)
- 6. JAMA 2015 May (IF 56.272)
- 7. Nature Reviews Neurology 2017 Mar (IF 42.937)









World Alzheimer Report 2021 Journey through the diagnosis of dementia

ALZHEIMER'S DISEASE INTERNATIONAL | WORLD ALZHEIMER REPORT 2021

Expert essay

The differential diagnosis between Alzheimer's disease and vascular dementia, including the concept of mixed dementia

Lisa W.C. Au, Vincent C.T. Mok

Division of Neurology, Department of Medicine and Therapeutics, Faculty of Medicine, The Chinese University of Hong Kong, Hong Kong SAR, CHINA

Excellent Research Award 2017

Related Publications

- . Alzheimer's & Dementia 2015 Jan (IF 21.56)
- 2. Alzheimer's & Dementia 2016 Nov (IF 21.56)
- 3. International Journal of Stroke 2021 July (IF 5.179)
- 4. Stroke 2015 Nov (IF 6.967)
- 5. JAMA 2015 May (IF 56.272)
- 6. JAMA 2015 May (IF 56.272)
- 7. Nature Reviews Neurology 2017 Mar (IF 42.937)







Amyloid in Poststroke Dementia (HHSRF 0708041; 2010)

Insights to Dementia Prevention

- Vascular insult hastens dementia onset in subjects harboring Alzheimer's pathology
- Cerebral SVD also increases risk of cognitive decline independent to Alzheimer's pathology

- Control of Vascular Risk Factors / Diseases can prevent/delay Dementia in Alzheimer's disease (AD)
- Detection and Intervention at the <u>Pre-dementia</u> Stage of AD and SVD provides the greatest opportunity of preventing Dementia

Related Publications

- 1. Alzheimer's & Dementia 2015 Jan (IF 21.56)
- 2. Alzheimer's & Dementia 2016 Nov (IF 21.56)
- 3. International Journal of Stroke 2021 July (IF 5.179)
- 4. Stroke 2015 Nov (IF 6.967)
- 5. JAMA 2015 May (IF 56.272)
- 6. JAMA 2015 May (IF 56.272)
- 7. Nature Reviews Neurology 2017 Mar (IF 42.937)



Early-onset and delayed-onset poststroke dementia — revisiting the mechanisms

Vincent C. T. Mok', Bonnie Y. K. Lam¹, Adrian Wong¹, Ho Ko¹, Hugh S. Markus² and Lawrence K. S. Wong¹




Detection of Mild Cognitive Impairment (MCI) in Hong Kong

Validation of Cognitive Assessment test for Detection of MCI of AD and SVD in Hong Kong Older People (HHSRF 06070231; 2008)

HK-MoCA (10-15 min)

Education	ń	MoCA					MoCA 5-Min Protocol				
			IOR	Cutoff at Percentile					Cutoff at Percentile		
		Median		16th	7th	2nd	Median	IOR	16th	7th	2nd
Age 65-69 y											
0-3	64	21	4	17	14	9	22	5	18	15	13
4-6	82	23	5	19	18	13	24	5	20	17	14
7-9	74	24	5	21	19	16	25	6	20	19	13
10-12	82	25	4	22	20	17	26	5	22	20	20
>12	67	27	3	25	23	21	28	3	24	23	18
Age 70-79 y											
0-3	76	19	5	15	14	11	21	6	16	13	12
4-6	82	22	4	18	15	10	23	5	19	16	13
7-9	66	23	4	20	18	15	24	5	19	17	15
10-12	76	24	4	22	19	18	24	4	20	18	15
>12	67	25	5	22	20	16	25	5	21	19	17
Age ≥80 y											
0-6	37	18	6	13	13	10	18	7	13	10	9
>6	21	20	5	17	15	13	21	6	17	15	15





HK-MoCA-5 min



Dr Adrian Wong, Clinical Psychologist, CUHK Standard Practice of Hospital Authority

Age & Education Norms

Detection and Intervention at the Pre-dementia Stage of AD and SVD provides the greatest opportunity of preventing Dementia

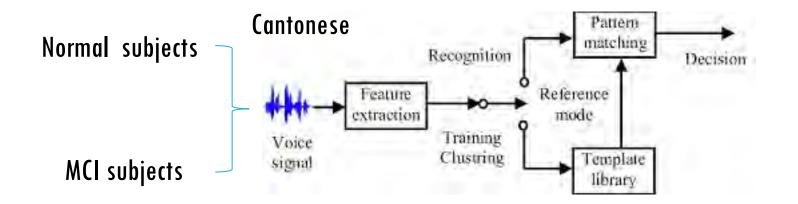
Dementia Geriatric Cogn Disorder 2009 August J Neurol Neurosurg Psychiatry 2013 May Journal of Clinical Experimental Neuropsychology 2015 Stroke 2015 Dec & Stroke 2015 April



Detection of Mild Cognitive Impairment (MCI) in Hong Kong

CU-MARVEL Study - Cognitive assessment Using Machine LeArning empoweRed VoicE anaLysis Study

Theme-Based Research Scheme T45-407/19N; 2020



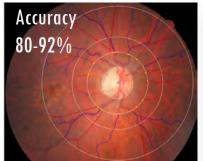


Detection and Intervention at the Pre-dementia Stage of AD and SVD provides the greatest opportunity of preventing Dementia

Accurate and Affordable Screening Tests for AD and SVD among MCI



Machine Learning Derived Retinal Imaging AD Biomarkers (HMRF 04153506; 2017)



J Neurol Neurosurg Psychiatry 2021

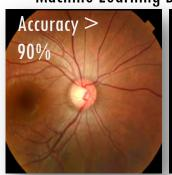


Dr Carol Cheung Ophthalmology



Dr Lisa AU Neurology

SVD Machine Learning Derived Retinal Imaging SVD Biomarkers



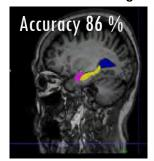
RGC 471911; ITF MRP/037/17X Annals of Clinical and Translational Neurology 2019 Jan



Prof Benny Zee School of Public Health

Dr Alexander Lau, Neurology

Machine Learning Derived MRI AD Biomarker (HMRF 08190666; 2021)



Aging 2021 May (Pilot Results)



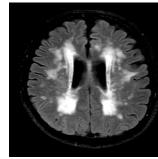
Dr KO Ho **Neurology and School** of Biomedical Sciences

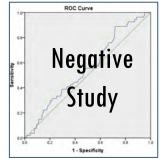


Dr Shi Lin Imaging and Interventional Radiology

Transcranial Doppler derived Pulsatility Index (HHSRF 09100131; 2011)







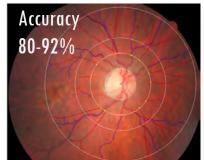
Journal of the Neurological Sciences 2019 August

Early Intervention for AD MCI Stage

Emerging Strategies for early AD



AD
Machine Learning Derived Retinal Imaging AD Biomarkers (HMRF 04153506; 2017)



J Neurol Neurosurg Psychiatry 2021

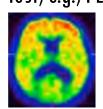


Dr Carol Cheung Ophthalmology

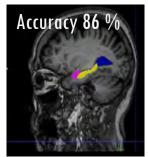


Dr Lisa AU Neurology

Confirmatory— Test, e.g., PET



Machine Learning Derived MRI AD Biomarker (HMRF 08190666; 2021)



Aging 2021 May (Pilot Results)



Dr KO Ho Neurology and School of Biomedical Sciences



Dr Shi Lin Imaging and Interventional Radiology

- 1. Multi-domain Life-Style, e.g., Exercise, Diet, Cognitive training
- 2. Control of Cardiovascular Risk Factors, e.g.,
 Aggressive BP control (systolic < 130 mmHg),
 (Remarks: Glucagon Like Peptide 1 receptor agonist
 (GLP-1 RA) in DM)
- 3. Medical Nutrition Drink/Supplement (e.g., Fortasyn Connect, Omega 3 fatty acids 800 mg docosahexaenoic acid/225 mg eicosapentaenoic acid)
- 4. Anti-amyloid, e.g., Aducanumab

Alzheimer's disease



Philip Scheltens, Bart De Strooper, Mija Kivipelto, Henne Holstege, Gael Chételat, Charlotte E Teunissen, Jeffrey Cummings, Wiesje M van der Flier

In this Seminar, we highlight the main developments in the field of Alzheimer's disease. The most recent data Lancet 2021; 397: 1577-90

Early Intervention for SVD at Pre-dementia Stage

CU Medicine HONG KONG

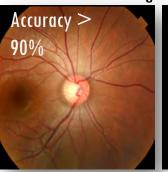
Emerging Strategies

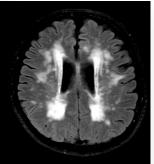
1. Aerobic Exercise —


CU-AEROBIC RCT (Aerobic Exercise in Older PeOple with Subclinical Sporadic Cerebral SVD) (HMRF 03140936; 2016)
Alzheimer's & Dementia — Translational Research & Clinical Intervention Dec 2021

SVD

Machine Learning Derived Retinal Imaging SVD Biomarkers







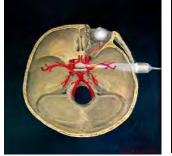
RGC 471911; ITF MRP/037/17X

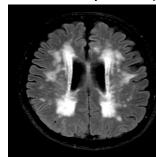
Annals of Clinical and Translational Neurology 2019

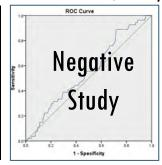
Jan

Prof Benny Zee Dr Alexander School of Public Lau, Neurology Health

Transcranial Doppler derived Pulsatility Index (HHSRF 09100131; 2011)







Journal of the Neurological Sciences 2019 August

Early Intervention for SVD at Pre-dementia Stage

CU Medicine HONG KONG

Emerging Strategies

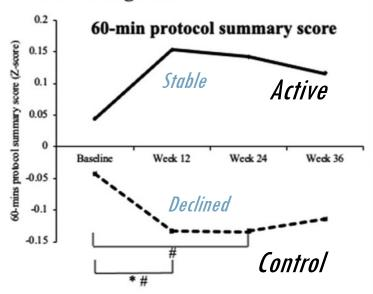
1. Aerobic Exercise —

CU-AEROBIC RCT (Aerobic Exercise in OldeR PeOple with SuBclinical Sporadlc Cerebral SVD) (HMRF 03140936; 2016)

Alzheimer's & Dementia — Translational Research & Clinical

Intervention Dec 2021

a. Global cognition



Vigorous exercise 60 min/session x2 session/week for 6 months

Dr Bonnie Lam





Dr Adrian Wong





Prof Margaret Mak
Rehabilitation Sciences, PolyU



Prof Linda Lam Psychiatry, CUHK



Prof Timothy Kwok Geriatric, CUHK

Early Intervention for SVD at Pre-dementia Stage

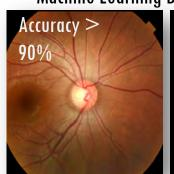
Emerging Strategies

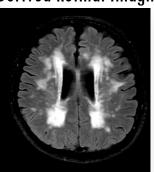
- Aerobic Exercise (HMRF 03140936; 2016)
- Aggressive BP Control aiming Systolic BP < 130mmHg
- Statins (e.g., ROCAS/Regression of Cerebral Artery Stenosis Study)
- B Vitamins (GRF CU04317; 2004) (2 mg folic/25 mg B6,/0.5 mg B12)
- Avoid Cilostazol (Anti-thrombotic) (GRF CHUK 14111414) worsens cognition






SVD Machine Learning Derived Retinal Imaging SVD Biomarkers







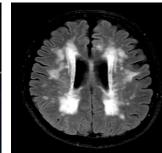
RGC 471911; ITF MRP/037/17X Annals of Clinical and Translational Neurology 2019 Jan

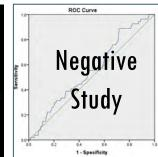
Prof Benny Zee School of Public Health

Dr Alexander Lau, Neurology

Transcranial Doppler derived Pulsatility Index (HHSRF 09100131; 2011)



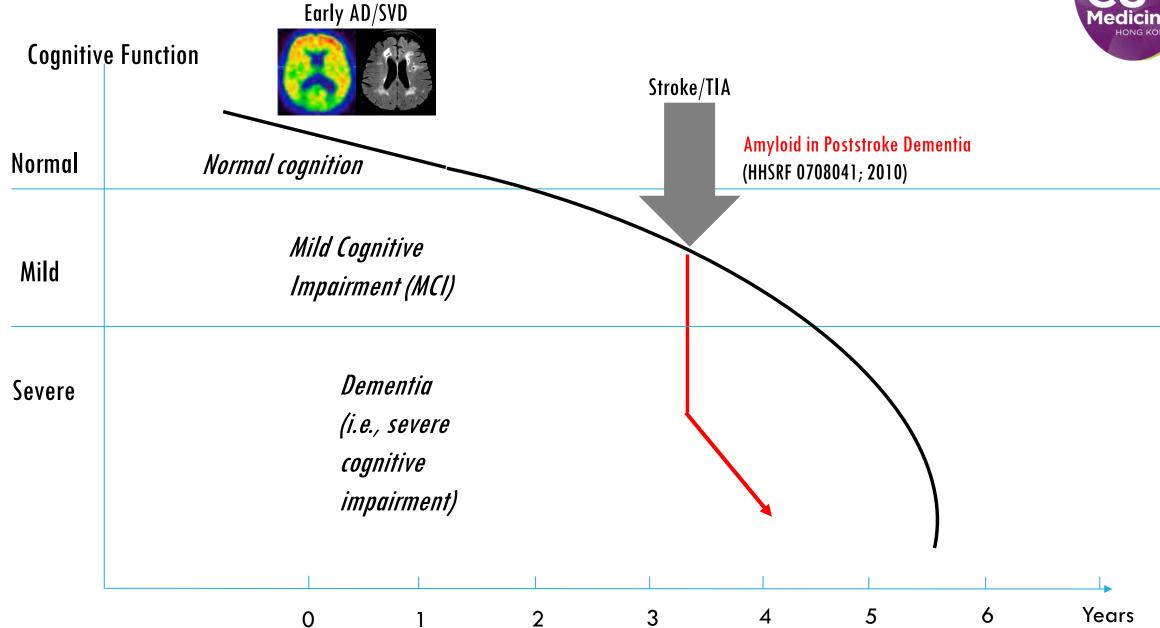


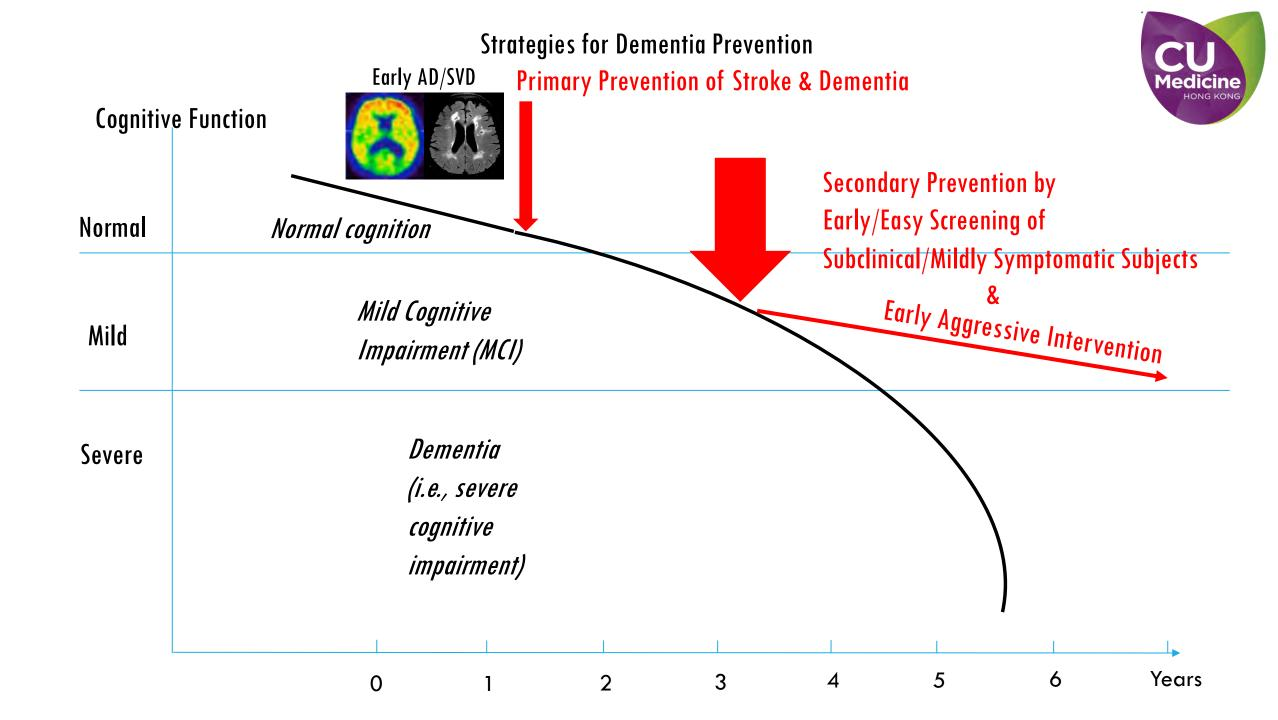


Journal of the Neurological Sciences 2019 August

Strategies for Dementia Prevention







Strategies for Dementia Prevention





3000 copies freely distributed to Older People via network of NGOs



Acknowledgements:

<u>Division of Neurology, Department of Medicine and</u>

Therapeutics

Emeritus Professor Lawrence KS WONG

Dr Adrian WONG

Dr KO Ho

Dr Lisa AU

Dr Bonnie LAM

Dr Alexander LAU

Dr Bongventure IP

Ms Pauline KWAN

Division of Geriatric, Department of Medicine and

<u>Therapeutics</u>

Professor Timothy KWOK

Department of Psychiatry

Professor Linda LAM

Department of Imaging and Interventional Radiology

Professor Winnie CHU

Dr SHI Lin

Dr Jill ABRIGO

Department of Ophthalmology and

Visual Sciences

Dr Carol CHEUNG



School of Public Health

Professor Benny ZEE

Department of Systems Engineering

and Engineering Management

Professor Helen MENG

Department of Rehabilitation Sciences

Professor Margaret MAK



Hong Kong University of Science and

<u>Technology</u>

Professor Nancy IP



Hong Kong Sanatorium and Hospital

Department of Nuclear Medicine

Dr HO Chi Lai

Dr Eric LEUNG



Research Fund Secretariat

Food and Health Bureau

HHSRF 0708041

HHSRF 06070231

HHSRF 09100131

HMRF 04153506

HMRF 03140936

HMRF 08190666

Excellent Research Award 2017

10th Anniversary Award 2021

University Grant Commission

GRF CU04317

GRF CHUK 14111414

Theme-Based Research Scheme T45-407/19N

Information Technology

Fund



ITF Midstream Research Programme/037/17X

Philanthropic Donation

Therese Pei Fong Chow Research Centre for

Prevention of Dementia (In Memory of Donald HK

Chow)



University Grants Committee

